## How to Use this Book

If you have this file, you are more than likely preparing to run the *Living Greyhawk* core module **Forgotten Echoes**. If not, go no further. This file contains images which may spoil the event for you. If you are a judge, please read on.

This file contains 6 images for use during play of this event. Each image should be printed and shown to the players at an appropriate moment in the story. Below is a suggested moment to display each image.

#### Map of the Nyr Dyv

This can be used throughout the event as the players travel to different locations in the course of the scenario.

#### Illustration #1 – Dead Scholar

This image should be displayed when the PCs are first brought into the room with the dead scholar.

#### Illustration #2 – Bug Barn

This illustration should only be shown when the players investigate the barn.

#### Illustration #3 – Incoming Trouble

This depiction should be used in the moments before being attack by Graxel the Brute.

#### Illustration #4 – Ruined City

This should be used when the players disembark into the city of Admundfort.

#### Illustration #5 – The Stone

This illustration is for use when the players open up the crate containing the stone.

I hope you enjoy this bonus material. If you have any questions concerning this file, feel free to ask.

### Jason Bulmahn

<u>luztheEvil@aol.com</u> Circle of Six Illustrator

# MAP OF THE NYR DYV

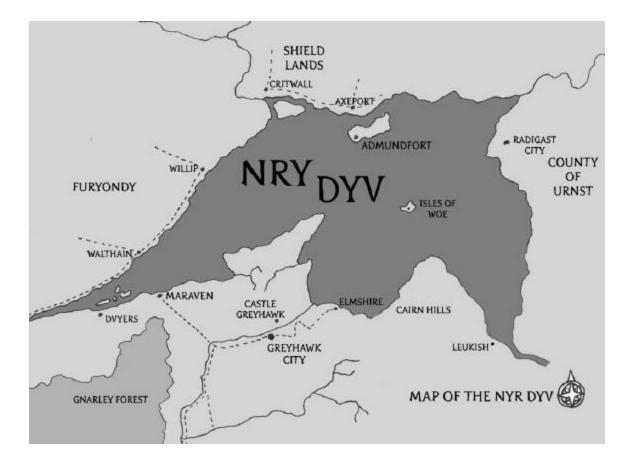



ILLUSTRATION #1 Encounter 1




TT JMB 02

ILLUSTRATION #2 Encounter 3

## ILLUSTRATION #3 Encounter 5



## ILLUSTRATION #4 Encounter 6



## ILLUSTRATION #5 Encounter 7

